## PNEUMATIC TYRED SINGLE WHEEL

## Pneumatic Tyred Castor Single Wheel

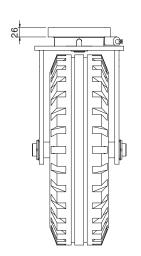


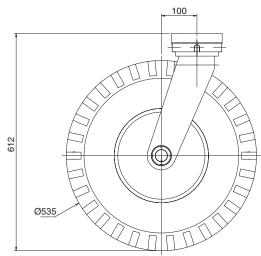


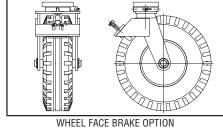


- High speed applications (up to 10Kph)
- Multi-terrain operation capability
- Option for bespoke applications
- Incorporates reliability of WG swivel mechanism
- Brauer build quality assured
- Often adapted for towing applications

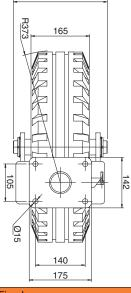
This new product further enhances the range of castors offered by Brauer designed to meet applications which have high load and speed requirements, such as freight handling and cargo dollies. The swivel and horn plates utilise our tried and tested WG castor range to give a reliable product with durability and strength.







WHEEL FACE BRAKE OPTION
- SUFFIX 'WFB'



Α	В	С	D			∇ Swivel		▼ Fixed	
Wheel Diameter	Overall Height	Swivel Radius	Tread Width	Max Load Rating	Wheel Bearing Type	PART NUMBER	Approx Weight kg	PART NUMBER	Approx Weight kg
535	612	373	165	2100	Ball Journal	WGS/PN535/165BJ	35	WGF/PN535/165BJ	30