

# **V250 SERIES** MODEL V250/1BSS





The spindle position is adjustable along the arm.

Straight.

**Nominal Holding Force:** 

250 daN

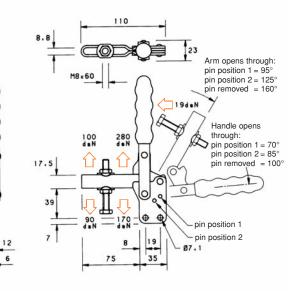
Weight: 0.38 Kg

Supplied complete with: MB0860 Setscrew & nuts.

FW08/15 Flanged washers.

BS 304 S15

See "Accessories" for other items.



### **V250 SERIES MODEL V250/1C**



The spindle is in a fixed position.

Straight.

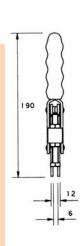
**Nominal Holding Force:** 250 daN

0.38 Kg

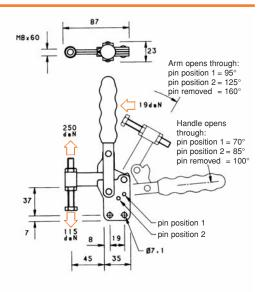
Supplied complete with:

MB0860 Setscrew & nuts.

See "Accessories" for other items.



190



### **V250 SERIES** MODEL V250/2A



2-piece "solid" arm with spindle retainer supplied loose for welding in the desired position.

## Flanged.

**Nominal Holding Force:** 250 daN

0.38 Kg

Supplied complete with: MB0860 Setscrew & nuts.

R/08 Spindle retainer.

See "Accessories" for other

