# **BRAUER**®

# **PUSH-PULL CLAMPS**

P100 SERIES MODEL P100



Locks at both extended & retracted ends of the stroke.

Nose or flange mounting.

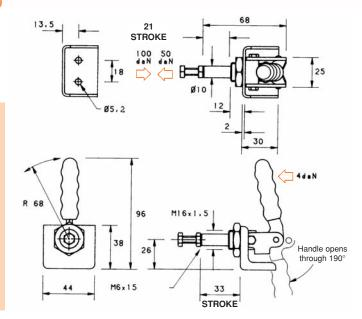
Nominal Holding Force: 100 daN

0.15 Kg

### ed complete with: MB0625 Setscrew & nut.

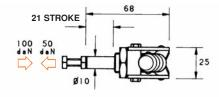
Mounting bracket & locknut.

See "Accessories" for alternative FM16 Mounting Bracket & other items.



## P100 SERIES MODEL P100SS

# STAINLESS STEEL





Locks at both extended & retracted ends of the stroke.

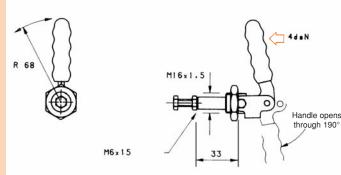
Nose or flange mounting.

Nominal Holding Force: 100 daN

0.15 Kg

upplied complete with: Setscrew & nut.

BS 304 S15



### **P200 SERIES** MODEL P200



Locks at both extended & retracted ends of the stroke.

Nose or flange mounting.

Nominal Holding Force: 200 daN

0.35 Kg

Supplied complete with: MB0840 Setscrew & nut. Mounting bracket & locknut.

See "Accessories" for alternative FM20 Mounting Bracket & other items.

